

Product Evaluation Report

GOLDIN METALS, INC.

Min. 26 Ga. Goldin Roof Panel over 15/32" Plywood

Florida Product Approval # 27204.2 R2

Florida Building Code 2020 Per Rule 61G20-3 Method: 1 –D

Category: Roofing
Subcategory: Metal Roofing
Compliance Method: 61G20-3.005(1)(d)
NON HVHZ


Product Manufacturer:
Goldin Metals, Inc.
12440 Seaway Road
Gulfport, Mississippi 39503

Engineer Evaluator:
Johnathan Green, P.E. #88223
Florida Evaluation ANE ID: 12901

Validator: Brian Jaks P.E. #70159

Contents:

Evaluation Report Pages 1-4



THIS ITEM HAS BEEN
DIGITALLY SIGNED AND
SEALED BY JOHNATHAN
GREEN ON THE DATE
ADJACENT TO THE SEAL.

PRINTED COPIES OF THIS DOCUMENT ARE NOT CONSIDERED SIGNED AND SEALED AND THE SIGNATURE MUST BE VERIFIED ON ANY ELECTRONIC COPIES.

FL# 27204.2 R2



Compliance Statement: The product as described in this report has demonstrated compliance with the

Florida Building Code 2020, Sections 1504.3.2.

Product Description: Goldin Roof Panel, Min. 26 Ga. Steel, 36" coverage, through fastened roof panel

over Min. 15/32" APA Plywood decking. Non-structural Application.

Panel Material/Standards: Material: Min. 26 Ga. Steel, ASTM A792 unpainted or painted or ASTM A653 G90

conforming to Florida Building Code 2020, Section 1507.4.3.

Yield Strength: Min. 50.0 ksi

Corrosion Resistance: Panel Material shall comply with Florida Building Code

2020, Section 1507.4.3.

Panel Dimension(s): Thickness: 0.0185" min.

Width: 36" maximum coverage Rib Height: 5/8" tall major ribs at 9" O.C.

Panel Rollformer: Bradbury

Panel Fastener: #14-10 x 1-1/2" HWH Type A with sealing washing or approved equal.

1/4" minimum penetration through plywood.

Panel side laps fastened together w/ #12-14 x ¾" HWH Sharp Point w/ sealer

washer at 20" O.C.

Corrosion Resistance: Per Florida Building Code 2020, Section 1507.4.4.

Substrate Description: Min. 15/32" thick, APA Rated plywood over supports at maximum 24" O.C.

Design of plywood and plywood supports are outside the scope of this


evaluation. Substrate must be designed in accordance w/ Florida Building Code.

Allowable Design Uplift Pressures:

Table "A"

Maximum Total Uplift Design Pressure:	85.0 psf	102.9 psf	120.7 psf
Fastener Pattern:	Pattern 1	Pattern 1	Pattern 1
Fastener Pattern Spacing (Up roof Slope):	24" O.C.	18" O.C.	12" O.C.

^{*}Design Pressure includes a Safety Factor = 2.0.



THIS ITEM HAS BEEN
DIGITALLY SIGNED AND
SEALED BY JOHNATHAN
GREEN ON THE DATE
ADJACENT TO THE SEAL.

PRINTED COPIES OF THIS DOCUMENT ARE NOT CONSIDERED SIGNED AND SEALED AND THE SIGNATURE MUST BE VERIFIED ON ANY ELECTRONIC COPIES.



Code Compliance: The product described herein has demonstrated compliance with

The Florida Building Code 2020, Section 1504.3.2.

Evaluation Report Scope: The product evaluation is limited to compliance with the structural wind load

requirements of the Florida Building Code 2020, as relates to Rule 61G20-3.

Performance Standards: The product described herein has demonstrated compliance with:

UL 580-06 - Test for Uplift Resistance of Roof Assemblies

■ UL 1897-2012 - Uplift Test for Roof Covering Systems

Reference Data: 1. UL 580-94 / 1897-98 Uplift Test

Farabaugh Engineering & Testing, Inc., Report No. T169-05

2. Certificate of Independence

By Johnathan Green, P.E. (No. 88223) @ Force Engineering & Testing

(FBC Organization # ANE ID: 12901)

Test Standard Equivalency: 1. The UL 580-94 test standard is equivalent to the UL 580-06 test standard.

2. The UL 1897-98 test standard is equivalent to the UL 1897-12 test standard.

Quality Assurance Entity: The manufacturer has established compliance of roof panel products in

accordance with the Florida Building Code and Rule 61G20-3.005 (3) for manufacturing under a quality assurance program audited by an approved

quality assurance entity.

Minimum Slope Range: Minimum Slope shall comply with Florida Building Code 2020, including Section

1507.4.2 and in accordance with Manufacturers recommendations. For slopes

less than 3:12, lap sealant must be used in the panel side laps


Installation: Install per manufacturer's recommended details.

Underlayment: Per Florida Building Code 2020, Section 1507.1 and manufacturer's installation

guidelines.

Roof Panel Fire Classification: Fire classification is not part of this acceptance.

Shear Diaphragm: Shear diaphragm values are outside the scope of this report.



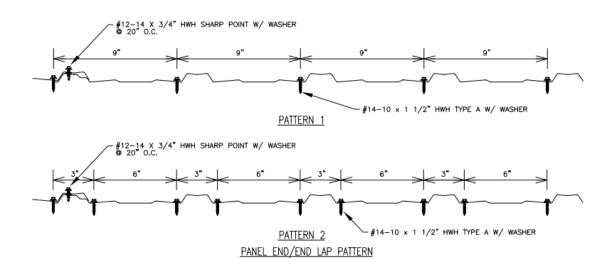
THIS ITEM HAS BEEN
DIGITALLY SIGNED AND
SEALED BY JOHNATHAN
GREEN ON THE DATE
ADJACENT TO THE SEAL.


PRINTED COPIES OF THIS DOCUMENT ARE NOT CONSIDERED SIGNED AND SEALED AND THE SIGNATURE MUST BE VERIFIED ON ANY ELECTRONIC COPIES.



Design Procedure:

Based on the dimensions of the structure, appropriate wind loads are determined using Chapter 16 of the Florida Building Code 2020 for roof cladding wind loads. These component wind loads for roof cladding are compared to the allowable pressure listed above. The design professional shall select the appropriate erection details to reference in his drawings for proper fastener attachment to his structure and analyze the panel fasteners for pullout and pullover. Support framing must be in compliance with Florida Building Code 2020 Chapter 22 for steel, Chapter 23 for wood and Chapter 16 for structural loading.





THIS ITEM HAS BEEN
DIGITALLY SIGNED AND
SEALED BY JOHNATHAN
GREEN ON THE DATE
ADJACENT TO THE SEAL.

PRINTED COPIES OF THIS DOCUMENT ARE NOT CONSIDERED SIGNED AND SEALED AND THE SIGNATURE MUST BE VERIFIED ON ANY ELECTRONIC COPIES.